



2015-16 public report form submitted by Aeris Resources Limited to the Workplace Gender Equality Agency

Organisation and contact details

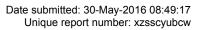
Organisation	Legal name	Aeris Resources Limited
registration	ABN	30147131977
	ANZSIC	0803 Copper Ore Mining
Organisation	Trading name/s	
details	ASX code (if relevant)	AIS
	Postal address	Box 14, 520 Wickham Street
		Fortitude Valley, Brisbane Qld 4006 AUSTRALIA
	Organisation	0730346200
	phone number	
Reporting	Ultimate parent	Aeris Resources Limited
structure	Number of	339
	employees covered	
	in this report	
	submission	
	Other	Tritton Resources Pty Ltd
	organisations	Templar Resources Pty Ltd
	reported on in this	
	report	





Workplace profile Manager

Managar acquinational actorories	Departing level to CEO	Employment status		No. of employees			
Manager occupational categories	Reporting level to CEO	Employment status	F	М	Total employees		
		Full-time permanent	0	1	1		
		Full-time contract	0	0	0		
EO/Head of Business in Australia y management personnel	0	Part-time permanent	0	0	0		
		Part-time contract	0	0	0		
		Casual	0	0	0		
		Full-time permanent	0	2	2		
Key management personnel Other executives/General managers		Full-time contract	0	0	0		
	-1	Part-time permanent	0	0	0		
		Part-time contract	0	0	0		
		Casual	0	0	0		
		Full-time permanent	0	1	1		
Other executives/General managers		Full-time contract	0	0	0		
	-2	Part-time permanent	0 0 0				
		Part-time contract 0 0					
		Casual	0	0	0		
Senior Managers		Full-time permanent	1	1	2		
		Full-time contract	0	0	0		
	-2	0					
		0	0	0			
		Casual	0	0	0		
Senior Managers		Full-time permanent	0	6	6		
		Full-time contract	0	0	0		
	-3	Part-time permanent	0	0	0		
		Part-time contract	0	0	0		
		Casual	0	0	0		
		Full-time permanent	1	0	1		
		Full-time contract	0	0	0		
Other managers	-1	Part-time permanent	0	0	0		
		Part-time contract	0	0	0		
		Casual	0	0	0		
		Full-time permanent	0	8	8		
		Full-time contract	0	0	0		
	-4	Part-time permanent	0	0	0		
		Part-time contract	0	0	0		
		Casual	0	1	1		







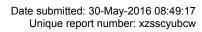
Manager equipational entegeries	Reporting level to CEO	Employment status	No. of employees			
Manager occupational categories	Reporting level to CEO Employment status		F	М	Total employees	
Grand total: all managers			2	20	22	





Non-manager

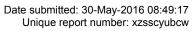
Non-manager occupational	Employment		excluding graduates and rentices)		aduates (if		prentices (if icable)	Total
categories	status	F	M	F	M	F	М	employees
Professionals	Full-time permanent	8	50	0	0	0	0	58
	Full-time contract	0	0	0	0	0	0	0
	Part-time permanent	0	0	0	0	0	0	0
	Part-time contract	0	0	0	0	0	0	0
	Casual	2	6	0	0	0	0	8
	Full-time permanent	0	58	0	0	0	8	66
	Full-time contract	0	0	0	0	0	0	0
Technicians and trade	Part-time permanent	0	0	0	0	0	0	0
	Part-time contract	0	0	0	0	0	0	0
	Casual	0	5	0	0	0	0	5
	Full-time permanent	3	0	0	0	0	0	3
	Full-time contract	0	0	0	0	0	0	0
Community and personal service	Part-time permanent	0	0	0	0	0	0	0
	Part-time contract	0	0	0	0	0	0	0
	Casual	0	2	0	0	0	0	2
	Full-time permanent	4	7	0	0	0	0	11
	Full-time contract	0	0	0	0	0	0	0
Clerical and administrative	Part-time permanent	0	0	0	0	0	0	0
	Part-time contract	0	0	0	0	0	0	0
	Casual	2	5	0	0	0	0	7
	Full-time permanent	0	0	0	0	0	0	0
Sales	Full-time contract	0	0	0	0	0	0	0
	Part-time permanent	0	0	0	0	0	0	0







Non-manager occupational categories	Employment status		excluding graduates and rentices)		aduates (if icable)	No. of apprentices (if applicable)		Total employees	
Categories		F	M	F	M	F	М	employees	
	Part-time contract	0	0	0	0	0	0	0	
	Casual	0	0	0	0	0	0	0	
	Full-time permanent	15	123	0	0	0	0	138	
	Full-time contract	0	0	0	0	0	0	0	
Machinery operators and drivers	Part-time permanent	0	0	0	0	0	0	0	
	Part-time contract	0	0	0	0	0	0	0	
	Casual	2	15	0	0	0	0	17	
	Full-time permanent	2	0	0	0	0	0	2	
	Full-time contract	0	0	0	0	0	0	0	
Labourers	Part-time permanent	0	0	0	0	0	0	0	
	Part-time contract	0	0	0	0	0	0	0	
	Casual	0	0	0	0	0	0	0	
	Full-time permanent	0	0	0	0	0	0	0	
	Full-time contract	0	0	0	0	0	0	0	
Others	Part-time permanent	0	0	0	0	0	0	0	
	Part-time contract	0	0	0	0	0	0	0	
	Casual	0	0	0	0	0	0	0	
Grand total: all non-managers		38	271	0	0	0	8	317	



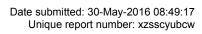




Reporting questionnaire

Gender equality indicator 1: Gender composition of workforce

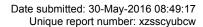
1 Do you have formal policies and/or formal strategies in place that SPECIFICALLY SUPPORT GENDER EQUALITY in relation to:
1.1 Recruitment? ☐ Yes (you can select policy and/or strategy options) ☐ Standalone policy ☐ Policy is contained within another policy ☐ Standalone strategy ☐ Strategy is contained within another strategy ☐ No
No, currently under development No, insufficient human resources staff No, don't have expertise No, not a priority
1.2 Retention? ☐ Yes (you can select policy and/or strategy options) ☐ Standalone policy ☐ Policy is contained within another policy ☐ Standalone strategy ☐ Strategy is contained within another strategy
No No, currently under development No, insufficient human resources staff No, don't have expertise No, not a priority
1.3 Performance management processes? ☐ Yes (you can select policy and/or strategy options) ☐ Standalone policy ☐ Policy is contained within another policy ☐ Standalone strategy ☐ Strategy is contained within another strategy
No No, currently under development No, insufficient human resources staff No, don't have expertise No, not a priority
1.4 Promotions? ☐ Yes (you can select policy and/or strategy options) ☐ Standalone policy ☐ Policy is contained within another policy ☐ Standalone strategy ☐ Strategy is contained within another strategy
No No, currently under development No, insufficient human resources staff No, don't have expertise No, not a priority
1.5 Talent identification/identification of high potentials? ☑ Yes (you can select policy and/or strategy options)







	 ∑ Standalone policy ☐ Policy is contained within another policy ☐ Standalone strategy ☐ Strategy is contained within another strategy
☐ No, ☐ No,	currently under development insufficient human resources staff don't have expertise not a priority
	Succession planning? s (you can select policy and/or strategy options) Standalone policy Policy is contained within another policy Standalone strategy Strategy is contained within another strategy
☐ No, ☐ No,	currently under development insufficient human resources staff don't have expertise not a priority
1.7 ⊠ Yes	Training and development? s (you can select policy and/or strategy options) ☑ Standalone policy ☐ Policy is contained within another policy ☐ Standalone strategy ☐ Strategy is contained within another strategy
☐ No, ☐ No,	currently under development insufficient human resources staff don't have expertise not a priority
1.8 ⊠ Yes	Resignations? s (you can select policy and/or strategy options) Standalone policy Policy is contained within another policy Standalone strategy Strategy is contained within another strategy
☐ No, ☐ No,	currently under development insufficient human resources staff don't have expertise not a priority
1.9 ☐ Yes	Key performance indicators for managers relating to gender equality? s (you can select policy and/or strategy options) Standalone policy Policy is contained within another policy Standalone strategy Strategy is contained within another strategy
☐ No, ☐ No,	currently under development insufficient human resources staff don't have expertise not a priority
1.10 ☐ Yes	Gender equality overall? s (you can select policy and/or strategy options)







☐ Standalone policy
☐ Policy is contained within another policy
☐ Standalone strategy
Strategy is contained within another strategy
⊠ No
No, currently under development
No, insufficient human resources staff
☐ No, not a priority

- 1.11 You may provide details of other formal policies or formal strategies that specifically support gender equality that may be in place:
- 1.12 In the table below, please provide the NUMBER of new appointments made during the reporting period (by gender and manager/non-manager categories). This should include appointments from both external and internal sources such that if an existing employee is appointed to another role within the organisation (promotion or not), they would need to be included.

All appointments need to be included regardless of how they were made, for example through recruitment exercises, cold canvassing, previously-submitted resumes.

	Managers		Non-managers		
	Female	Male	Female	Male	
NUMBER of appointments made	0	1	14	62	

1.13 In the table below, please provide the NUMBER of employees who were awarded promotions during the reporting period (by gender, employment status and manager/non-manager categories).

('Promotion' means where a person has advanced or been raised to a higher office or rank on an ongoing basis. Temporary higher duties are not considered a promotion. This does not typically include movement within a salary band unless it involves a move to higher office or rank.)

No cell should be left blank, please enter '0' (zero) where there is no data.

	Managers		Non-man	agers	
	Female	Male	Female	Male	
Permanent/ongoing full-time employees	0	0	0	0	
Permanent/ongoing part-time employees	0	0	0	2	
Fixed-term contract full-time employees	0	0	0	0	
Fixed-term contract part-time employees	0	0	0	0	
Casual employees	0	0	0	0	

1.14 In the table below, please provide the NUMBER of employees who have resigned during the reporting period (by gender, employment status, and manager/non-manager categories).

('Resigned' refers to employees who have given up their employment voluntarily, not those who are subject to employer-initiated terminations or redundancies.)

No cell should be left blank, please enter '0' (zero) where there is no data.

•	Managers		Non-man	agers
	Female	Male	Female	Male





	Managers		Non-mar	nagers
	Female	Male	Female	Male
Permanent/ongoing full-time employees	0	0	8	50
Permanent/ongoing part-time employees	0	0	0	0
Fixed-term contract full-time employees	0	0	11	3
Fixed-term contract part-time employees	0	0	0	0
Casual employees	0	0	10	6

1.15 Should you wish to provide additional information on any of your responses under gender equality indicator 1, please do so below:

Gender equality indicator 2: Gender composition of governing bodies

- Your organisation, or organisations you are reporting on, will have a governing body/board as defined in the Workplace Gender Equality Act 2012 (Act). (In the Act, a governing body is defined as "the board of directors, trustees, committee of management, council or other governing authority of the employer".) For the purposes of reporting under the Act, this question relates to the ultimate or 'highest' governing body for your organisation. NB: if your governing body/board is located overseas, it still needs to be included.
- o For private or publicly listed companies, you will have one or more directors or a board of directors.
- o For trusts, the trustee is the governing body/board.
- o For partnerships, the governing body/board is likely to comprise all or some (if elected) partners.
- o For organisations whose governing body/board is the same as their parent entity's governing body/board, it is still deemed to have a governing body/board.
- o For religious structures, you may have a canonical advisor, bishop or archbishop.
- o For other structures that do not fall into any of the above categories, your committee of management would be considered your governing body/board.
- 2.1 Please complete the table below, ensuring data entered is based on the instructions in each column header. For each organisation, enter the number of women and men on that governing body/board (not percentage). If a target has been set to increase the representation of women on any of the governing bodies listed, please indicate the % target and the year it is to be reached.

If your organisation's governing body/board is the same as your parent entity's governing body/board, you will need to enter your organisation's name but the details of your parent entity's governing body/board in the table below.

Organisation name Gender (NO)	R of governing body/board T	% target for representation of women on each governing body/board	Year to be reached
-------------------------------	-----------------------------	-------------------------------------------------------------------	--------------------





		F (Chair)	M (Chair)	F	M	(enter 0 if no target has been set, or enter a % between 1- 100)	(in YYYY format; if no target has been set, leave blank)
01	Aeris Resources	0	1	0	3	0	
02							
03							
04							
05							
06							
07							
08							
09							
10							
11							
12							
13							
14							
15							
16							
17							
18							
19							
20							
21							
22							
23							
24							
25							
26							





27					
28					
29					
30					
		1	1		

2.2 If a target relating to the representation of women has not been set for any of the governing bodies listed above, you may specify why below: Governing body/board has gender balance (e.g. 40% women/40% men/20% either) Currently under development Insufficient human resources staff Don't have expertise Do not have control over governing body/board appointments (provide details why):
☑ Not a priority☐ Other (provide details):
2.3 Do you have a formal selection policy and/or formal selection strategy for governing body/board members for ALL organisations covered in this report? ☐ Yes (you can select policy and/or strategy options) ☐ Standalone policy ☐ Policy is contained within another policy ☐ Standalone strategy ☐ Strategy is contained within another strategy ☐ No ☐ No, in place for some governing bodies/boards ☐ No, currently under development ☐ No, insufficient human resources staff ☐ No, do not have control over governing body/board appointments (provide details why):
No, don't have expertiseNo, not a priorityNo, other (provide details):

2.4 Partnership structures only: (only answer this question if your organisation operates under a partnership structure, ie is NOT an incorporated entity (ie Pty Ltd, Ltd or Inc), or an unincorporated entity).

Please enter the total number of female and male equity partners (excluding the managing partner) in the following table against the relevant WGEA standardised manager definitions. Non-equity (salaried) partners need to be included in your workplace profile.

Details of your managing partner should be included separately in the CEO row of your workplace profile.

NB: Please ensure that the composition of your governing body/board (which may include all or some of your equity partners below) is also entered in question 2.1.

	Full- time females	Part- time females	Full- time males	Part- time males
Equity partners who ARE key management personnel (KMPs) (excluding your managing partner)				
Equity partners who are "Other executives/General managers"				

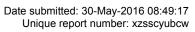




	Full- time females	Part- time females	Full- time males	Part- time males
Equity partners who are "Senior managers"				
Equity partners who are "Other managers"				

2.5 Should you wish to provide additional information on any of your responses under gender equality indicator 2, please do so below:

Gender equality indicator 3: Equal remuneration between women and men
Do you have a formal policy and/or formal strategy on remuneration generally? Yes (you can select policy and/or strategy options) Standalone policy Policy is contained within another policy Standalone strategy Strategy is contained within another strategy
No No, currently under development No, insufficient human resources staff No, included in workplace agreement No, don't have expertise No, salaries set by awards or industrial agreements No, non-award employees paid market rate No, not a priority No, other (provide details):
3.1 Are specific gender pay equity objectives included in your formal policy and/or formal strategy? Yes (provide details in questions 3.2 and/or 3.3 below) No No, currently under development No, insufficient human resources staff No, don't have expertise No, salaries set by awards or industrial agreements No, non-award employees are paid market rate No, not a priority No, other (provide details):
3.2 You have answered yes to question 3.1. Please indicate whether your formal policy or formal strategy includes the following gender pay equity objectives (more than one option can be selected): To achieve gender pay equity To ensure no gender bias occurs at any point in the remuneration review process (for example at commencement, at annual salary reviews, out-of-cycle pay reviews, and performance pay reviews) To be transparent about pay scales and/or salary bands To ensure managers are held accountable for pay equity outcomes To implement and/or maintain a transparent and rigorous performance assessment process Other (Please provide details in question 3.3 below)

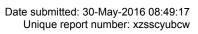






3.3 Provide details of other gender pay equity objectives that are included in your formal policy or formal strategy including timeframes for achieving these objectives:

Has a gender remuneration gap analysis been undertaken? (This is a payroll analysis to determine whether there are any gaps between what women and men are paid.) Yes. When was the most recent gender remuneration gap analysis undertaken? Within last 12 months Within last 1-2 years More than 2 years ago but less than 4 years ago Other (provide details):
 No No, currently under development No, insufficient human resources staff No, don't have expertise No, salaries for ALL employees (including managers) are set by awards or industrial agreements, AND there is no room for discretion in pay changes (for example because pay increases occur only when there is a change in tenure or qualifications) No, salaries for SOME or ALL employees (including managers) are set by awards or industrial agreements and there IS room for discretion in pay changes (because pay increases can occur with some discretion such as performance assessments) No, non-award employees are paid market rate No, not a priority No, other (provide details):
4.01 Should you wish to provide details on the type of gender remuneration gap analysis that has been undertaken (for example like-for-like, organisation-wide), please do so below:
4.1 Were any actions taken as a result of your gender remuneration gap analysis? Yes - please indicate what actions were taken (more than one option can be selected): Created a pay equity strategy or action plan Identified cause/s of the gaps Reviewed remuneration decision-making processes Analysed commencement salaries by gender to ensure there are no pay gaps
☐ Analysed performance ratings to ensure there is no gender bias (including unconscious bias) ☐ Analysed performance pay to ensure there is no gender bias (including unconscious bias)
 ☐ Trained people-managers in addressing gender bias (including unconscious bias) ☐ Set targets to reduce any like-for-like gaps ☐ Set targets to reduce any organisation-wide gaps ☐ Reported pay equity metrics (including gender pay gaps) to the governing
body/board Reported pay equity metrics (including gender pay gaps) to the executive Reported pay equity metrics (including gender pay gaps) to all employees Reported pay equity metrics (including gender pay gaps) externally Corrected pay equity metrics (including gender pay gaps) externally Corrected like-for-like gaps Conducted a gender-based job evaluation process Implemented other changes (provide details):
 No No unexplainable or unjustifiable gaps identified No, currently under development No, insufficient human resources staff No, don't have expertise No, salaries set by awards or industrial agreements No, non-award employees are paid market rate







No, unable to address cause/s of gaps (provide details why):
No, not a priorityNo, other (provide details):
4.2 Should you wish to provide additional information on any of your responses under gender equality indicator 3, please do so below:
Gender equality indicator 4: Flexible working and support for employees with family and caring responsibilities
Do you provide employer funded paid parental leave for PRIMARY CARERS, in addition to any government funded parental leave scheme for primary carers? Yes. (Please indicate how employer funded paid parental leave is provided to the primary carer):
By paying the gap between the employee's salary and the government's paid parental leave scheme
By paying the employee's full salary (in addition to the government's paid scheme), regardless of the period of time over which it is paid. For example, full pay for 12 weeks or half pay for 24 weeks
As a lump sum payment (paid pre- or post- parental leave, or a combination) No No, currently being considered
No, insufficient human resources staffNo, government scheme is sufficient
No, don't know how to implementNo, not a priorityNo, other (provide details):
Do you provide employer funded paid parental leave for SECONDARY CARERS, in addition to any government funded parental leave scheme for secondary carers? Yes, one week or greater (please go to 6.1) Yes, less than one week (please go to 6.2) No
 No, currently being considered No, insufficient human resources staff No, government scheme is sufficient
No, don't know how to implementNo, not a priorityNo, other (provide details):
6.1 Please indicate the number of weeks of employer funded paid parental leave that is provided for secondary carers.
What proportion of your total workforce has access to employer funded paid parental leave for SECONDARY CARERS? In your calculation, you must include casuals when working out the proportion. For example, if ALL employees have access to employer funded paid parental leave for SECONDARY CARERS, including casuals, you would enter 100%. If casuals do not have access to this leave, your figure would always be less than 100%.
Please enter a whole number that represents the percentage of employees to the nearest 10th percentile, (e.g. if 23.4% enter 20; if 45.7% enter 50).
Secondary carer's leave





	Secondary carer's leave
Percentage:	100

7 How many female and male managers, and female and male non-managers, have utilised parental leave (paid and/or unpaid) during the past reporting period (this is to include employees still on parental leave who commenced this leave in another reporting period)?

No cell should be left blank, please enter '0' (zero) where there is no data.

	Primary carer's leave		Secondary carer's leave		
	Female	Male	Female	Male	
Managers	0	0	0	0	
Non-managers	2	0	0	19	

8 Provide the NUMBER of employees who, during the reporting period, ceased employment during, or at the end of, parental leave (by gender and manager/non-manager categories).


This includes employees on parental leave that had commenced in another reporting period. Include situations where the parental leave was taken continuously with any other leave type. For example, a person may have utilised paid/unpaid parental leave, annual leave or other unpaid leave during a single block of 'parental leave'.

'Ceased employment' means anyone who has exited the organisation for whatever reason, including resignations, redundancies and dismissals.

No cell should be left blank, please enter '0' (zero) where there is no data.

	Female	Male
Managers	0	0
Non-managers	0	0

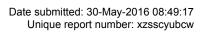
9 ⊠ Yes	Do you have a formal policy and/or formal strategy on flexible working arrangements? (you can select policy and/or strategy options) ⊠ Standalone policy
	Policy is contained within another policy
	☐ Standalone strategy
	☐ Strategy is contained within another strategy
☐ No	ordings to contained within another strategy
_	currently under development
	insufficient human resources staff
	included in workplace agreement
	don't have expertise
	don't offer flexible arrangements
	not a priority
	other (provide details):
	Caror (provide detaile).
10	Do you have a formal policy and/or formal strategy to support employees with family
or carir	ng responsibilities?
	(you can select policy and/or strategy options)
	Standalone policy Standalone po
	☐ Policy is contained within another policy
	☐ Standalone strategy
	☐ Strategy is contained within another strategy
☐ No	
☐ No,	currently under development







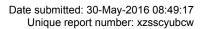
 No, insufficient human resources staff No, included in workplace agreement
□ No, don't have expertise
No, not a priorityNo, other (provide details):
Do you have any non-leave based measures to support employees with family or caring responsibilities (e.g. employer-subsidised childcare, breastfeeding facilities, referral
services)?
⊠ Yes □ No
☐ No, currently under development
No, insufficient human resources staff
No, don't have expertise
No, not a priority
No, other (provide details):
11.1 Please indicate what measures are in place and if they are available at all worksites
(where only one worksite exists, for example a head-office, please select "Available at all worksites"):
☐ Employer subsidised childcare
Available at some worksites only
Available at all worksites
☐ On-site childcare ☐ Available at some worksites only
Available at all worksites
☐ Breastfeeding facilities
Available at some worksites only
Available at all worksites
Childcare referral services
☐ Available at some worksites only☐ Available at all worksites
☐ Available at all worksites ☐ Internal support networks for parents
Available at some worksites only
Available at all worksites
Return to work bonus (only select this option if the return to work bonus is NOT the
balance of paid parental leave when an employee returns from leave).
Available at some worksites onlyAvailable at all worksites
☐ Available at all worksites ☐ Information packs to support new parents and/or those with elder care responsibilities
Available at some worksites only
Available at all worksites
Referral services to support employees with family and/or caring responsibilities
Available at some worksites only
Available at all worksites
☐ Targeted communication mechanisms, for example intranet/ forums ☐ Available at some worksites only
Available at all worksites
☐ Support in securing school holiday care
Available at some worksites only
Available at all worksites
Coaching for employees on returning to work from parental leave
☐ Available at some worksites only☐ Available at all worksites
☐ Available at all worksites ☐ Parenting workshops targeting mothers
Available at some worksites only
Available at all worksites
☐ Parenting workshops targeting fathers







Available at some worksites only
Available at all worksites
None of the above, please complete question 11.2 below
11.2 Please provide details of any other non-leave based measures that are in place and whether they are available at all worksites.
Do you have a formal policy and/or formal strategy to support employees who are experiencing family or domestic violence? ☐ Yes (you can select policy and/or strategy options)
☐ Standalone policy
Policy is contained within another policy
Standalone strategy
☐ Strategy is contained within another strategy ☐ No
No, currently under development
☐ No, insufficient human resources staff
No, included in workplace agreement
No, not aware of the need
No, don't have expertiseNo, not a priority
No, other (please provide details):
—
40 00 0 0 0 0
Other than a policy and/or strategy, do you have any measures to support employees who are experiencing family or domestic violence?
 ✓ Yes - please indicate the type of measures in place (more than one option can be
selected):
Employee assistance program (including access to a psychologist, chaplain or
counsellor)
☐ Training of key personnel
 ☐ A domestic violence clause is in an enterprise agreement or workplace agreement ☐ Workplace safety planning
Access to paid domestic violence leave (contained in an enterprise/workplace
agreement)
Access to unpaid domestic violence leave (contained in an enterprise/workplace
agreement) Access to paid domestic violence leave (not contained in an enterprise/workplace
agreement)
Access to unpaid leave
Confidentiality of matters disclosed
Referral of employees to appropriate domestic violence support services for
expert advice
Protection from any adverse action or discrimination based on the disclosure of domestic violence
Flexible working arrangements
Provide financial support (e.g. advance bonus payment or advanced pay)
Offer change of office location
Emergency accommodation assistance
Access to medical services (e.g. doctor or nurse)Other (provide details):
Other (provide details).
□ No
No, currently under development
No, insufficient human resources staff
☐ No, not aware of the need
☑ No, don't have expertise☑ No, not a priority
No, other (provide details):





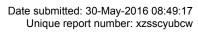


14 Please tick the checkboxes in the table below to indicate which employment terms,

conditions or pra								X
indicates that a particular employment term, condition or practice is not in place): Managers Non-managers								
	Female		Male		Female		Male	
	Formal	Informal	Formal	Informal	Formal	Informal	Formal	Inform
Flexible hours of work								
Compressed working weeks								
Time-in-lieu								
Telecommuting								
Part-time work								
Job sharing								
Carer's leave								
Purchased leave								
Unpaid leave					\boxtimes		\boxtimes	
14.1 If there are any other employment terms, conditions or practices that are available to your employees, you may provide details of those below: 14.2 Where employment terms, conditions or practices are not available to your employees for any of the categories listed above, you may specify why below: Currently under development Insufficient human resources staff Don't have expertise Not a priority Other (provide details):								

14.3 Should you wish to provide additional information on any of your responses under gender equality indicator 4, please do so below:

Gender equality indicator 5: Consultation with employees on issues concerning gender equality in the workplace
Have you consulted with employees on issues concerning gender equality in you workplace? ☐ Yes ☐ No ☐ No ☐ No pot peeded (provide details why):
 No, not needed (provide details why): No, insufficient human resources staff No, don't have expertise No, not a priority No, other (provide details):

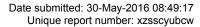






workplace (more than one option can be selected)? Survey Consultative committee or group Focus groups Exit interviews Performance discussions Other (provide details):
15.2 Please indicate what categories of employees you consulted. All staff Women only Men only Human resources managers Management Employee representative group(s) Diversity committee or equivalent Women and men who have resigned while on parental leave Other (provide details):
15.3 Should you wish to provide additional information on any of your responses under gender equality indicator 5, please do so below:
Gender equality indicator 6: Sex-based harassment and discrimination 16 Do you have a formal policy and/ or formal strategy on sex-based harassment and discrimination prevention? Yes (you can select policy and/or strategy options) Standalone policy Policy is contained within another policy Standalone strategy Strategy is contained within another strategy No No, currently under development No, insufficient human resources staff
 No, included in workplace agreement No, don't have expertise No, not a priority No, other (provide details): 16.1 Do you include a grievance process in any sex-based harassment and discrimination
prevention policy and/or strategy? Yes No No, currently under development No, insufficient human resources staff No, don't have expertise No, not a priority No, other (provide details):

17 Does your workplace provide training for all managers on sex-based harassment and discrimination prevention?







Yes - please indicate how often this training is provided ('At induction' AND one of the
other options can be selected):
At induction
At least annually
Every one-to-two years
Every three years or more
☐ Varies across business units
☐ Other (provide details):
 No No, currently under development No, insufficient human resources staff No, don't have expertise No, not a priority No, other (provide details):
17.1 Should you wish to provide additional information on any of your responses under gender equality indicator 6, please do so below:

Other

Should you wish to provide details of any initiatives that you feel are particularly outstanding, or that have resulted in improved gender equality outcomes in your workplace, please enter this information below. (As with all of the questions in this questionnaire, any information you provide here will appear in your public report.)





Gender composition proportions in your workplace

Important notes:

- 1. Proportions are based on the data contained in your workplace profile and reporting questionnaire.
- Some proportion calculations will not display until you press Submit at step 6 on the reporting page in the portal. When your CEO signs off the report prior to it being submitted, it is on the basis that the proportions will only reflect the data contained in the report.
- If any changes are made to your report after it has been submitted, the proportions calculations will be refreshed and reflect the changes after you have pressed Re-submit at step 6 on the reporting page.

Based upon your workplace profile and reporting questionnaire responses:

Gender composition of workforce

1. the gender composition of your workforce overall is 11.8% females and 88.2% males.

Promotions

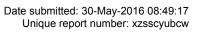
- 2. 0.0% of employees awarded promotions were women and 100.0% were men
 - . 0.0% of all manager promotions were awarded to women
 - ii. 0.0% of all non-manager promotions were awarded to women.
- 3. 0.0% of your workforce was part-time and 100.0% of promotions were awarded to part-time employees.

Resignations

- 4. 33.0% of employees who resigned were women and 67.0% were men
 - i. 0.0% of all managers who resigned were women
 - i. 33.0% of all non-managers who resigned were women.
- 5. 0.0% of your workforce was part-time and 0.0% of resignations were part-time employees.

Employees who ceased employment before returning to work from parental leave

- 0.0% of all women who utilised parental leave and ceased employment before returning to work
- ii. 0.0% of all men who utilised parental leave and ceased employment before returning to work
- N/A managers who utilised parental leave and ceased employment before returning to work were women
- iv. 0.0% of all non-managers who utilised parental leave and ceased employment before returning to work were women.







Notification and access

List of employee organisations	Aeris Resources Limited
CEO sign off confirmation	
Name of CEO or equivalent	Andre Labuschagne
Confirmation CEO has signed the report	Yes
CEO Signature:	Date: